











Lake Verandahs

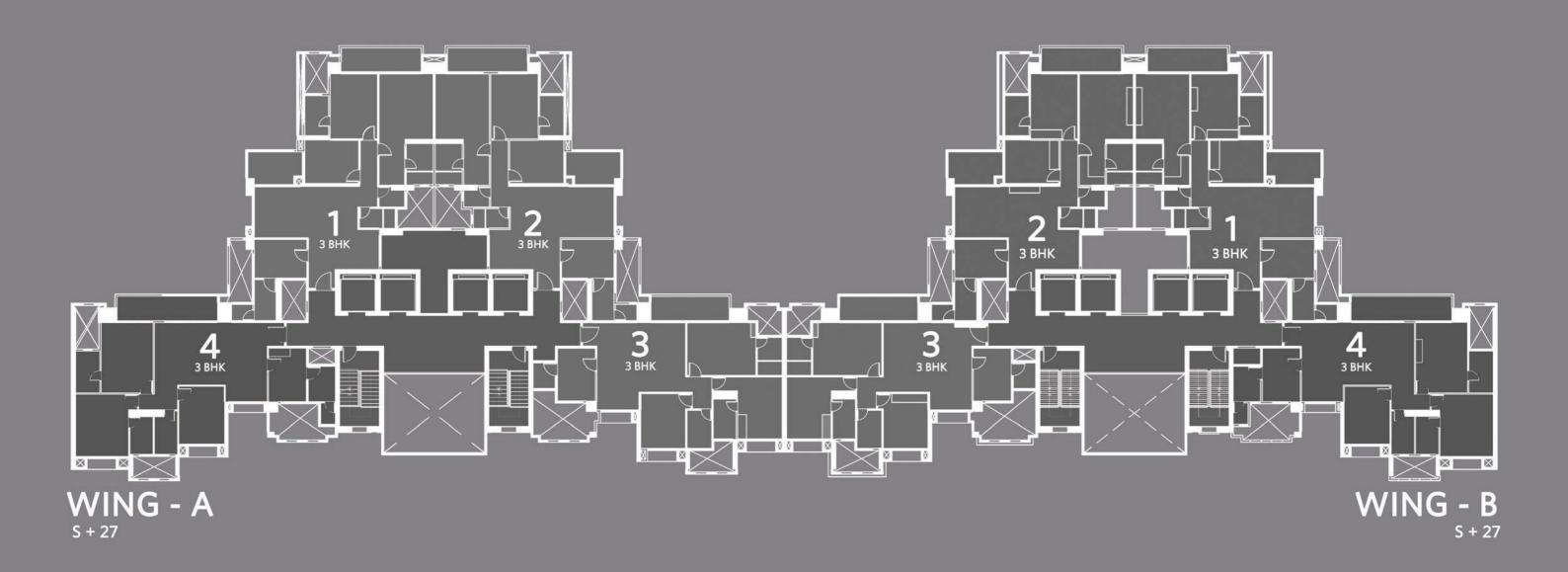
Lake Verandahs is an architectural masterpiece in Bannerghatta. Its magnificent positioning, scale and detailing ensures that it is a landmark tower.



Lake Verandahs

Key Plan : Typical Floor Plan



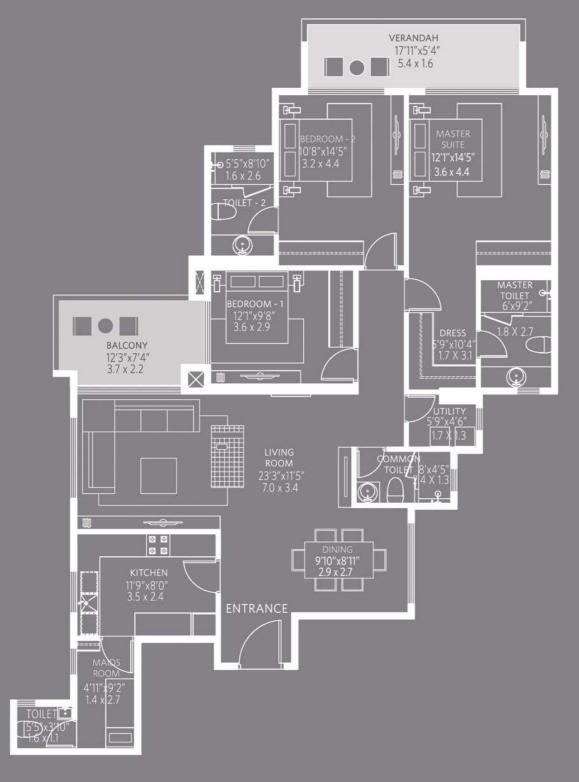


WING - A & B

TYPE	FLAT NOS.	AREA(RERA) SQ.FT	AREA(RERA) SQ.MT	DECK AREA SQ.FT	DECK AREA SQ.MT
3 BHK	1 & 2	1395	129.95	183	17.00
3 BHK	3	1205	111.94	96	8.91
3 BHK	4	1313	121.98	123	11.42

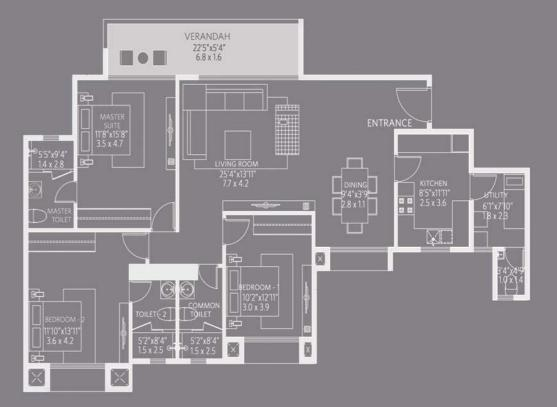
Lake Verandahs

Typical Floor Plan



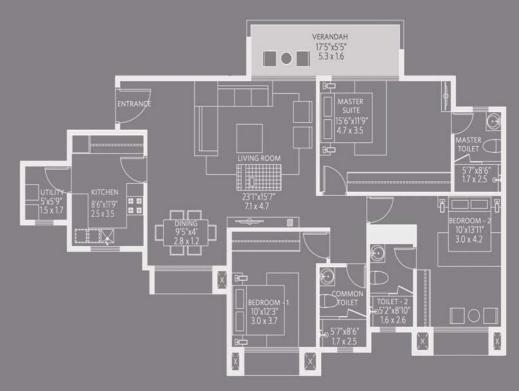
CARPET AREA STATEMENT

TYPE	WING	FLAT NOS.	AREA(RERA) SQ.FT	AREA(RERA) SQ.MT	DECK AREA SQ.FT	DECK AREA SQ.MT
3 ВНК	A & B	1 & 2	1395	129.95	183	17.00



CARPET AREA STATEMENT

TYPE	WING	FLAT NOS.	AREA(RERA) SQ.FT	AREA(RERA) SQ.MT	DECK AREA SQ.FT	DECK AREA SQ.MT
3 ВНК	A & B	4	1313	121.98	123	11.42



TYPE	WING	FLAT NOS.	AREA(RERA) SQ.FT	AREA(RERA) SQ.MT	DECK AREA SQ.FT	DECK AREA SQ.MT
3 ВНК	A & B	3	1205	111.94	96	8.91





Club Meadows

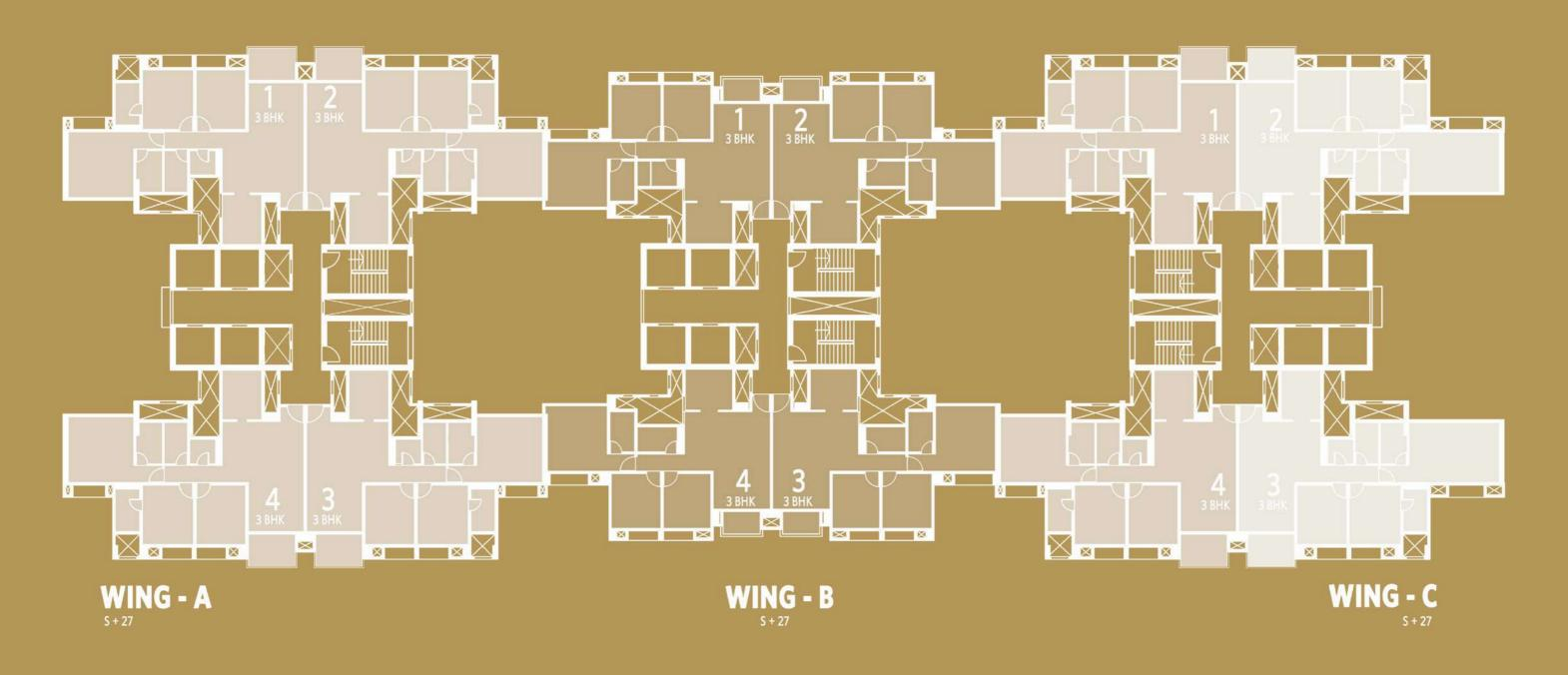
The unique location of Club Meadows provides easy access to recreational facilities. It is the first tower that is closer to the main road and continues to leverage its prominence in the community.



Club Meadows

Key Plan: Typical Floor Plan





WING - A							
TYPE	FLAT NOS.	AREA(RERA) SQ.FT	AREA(RERA) SQ.MT	DECK AREA SQ.FT	DECK AREA SQ.MT		
3 ВНК	1,2,3 & 4	1102	102.37	61	5.66		

TYPE	FLAT NOS.	AREA(RERA) SQ.FT	AREA(RERA) SQ.MT	DECK AREA SQ.FT	DECK AREA SQ.MT
3 BHK	1,2,3 & 4	940	87.32	31	2.88

TYPE	FLAT NOS.	AREA(RERA) SQ.FT	AREA(RERA) SQ.MT	DECK AREA SQ.FT	DECK AREA SQ.MT
3 BHK	1 & 4	1102	102.37	61	5.66
3 BHK	2 & 3	1160	107.76	61	5.66

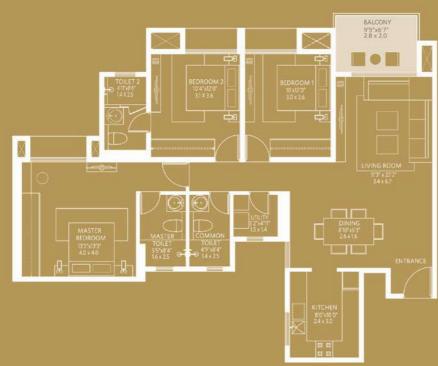
Club Meadows

Typical Floor Plan



CARPET AREA STATEMENT

TYPE	WING	FLAT NOS.	AREA(RERA) SQ.FT	AREA(RERA) SQ.MT	DECK AREA SQ.FT	DECK AREA SQ.MT
3 BHK	В	1,2,3 & 4	940	87.32	31	2.88



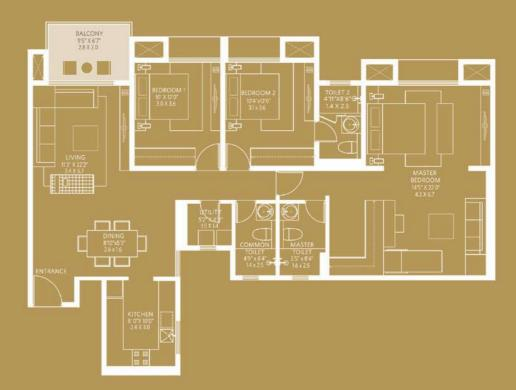
CARPET AREA STATEMENT

TYPE	WING	FLAT NOS.	AREA(RERA) SQ.FT	AREA(RERA) SQ.MT	DECK AREA SQ.FT	DECK AREA SQ.MT
3 BHK	А	1,2,3 & 4	1102	102.37	61	5.66
3 BHK	C	1 & 4	1102	102.37	61	5.66



CARPET AREA STATEMENT


TYPE	WING	FLAT NOS.	AREA(RERA) SQ.FT	AREA(RERA) SQ.MT	DECK AREA SQ.FT	DECK AREA SQ.MT
3 ВНК	С	2 & 4	1160	107.76	61	5.66



CARPET AREA STATEMENT

WING C (FIRST FLOOR ONLY)

TYPE	WING	FLAT NOS.	AREA(RERA) SQ.FT	AREA(RERA) SQ.MT	DECK AREA SQ.FT	DECK AREA SQ.MT
3 ВНК	С	2 & 3	1293	120.12	206	19.13





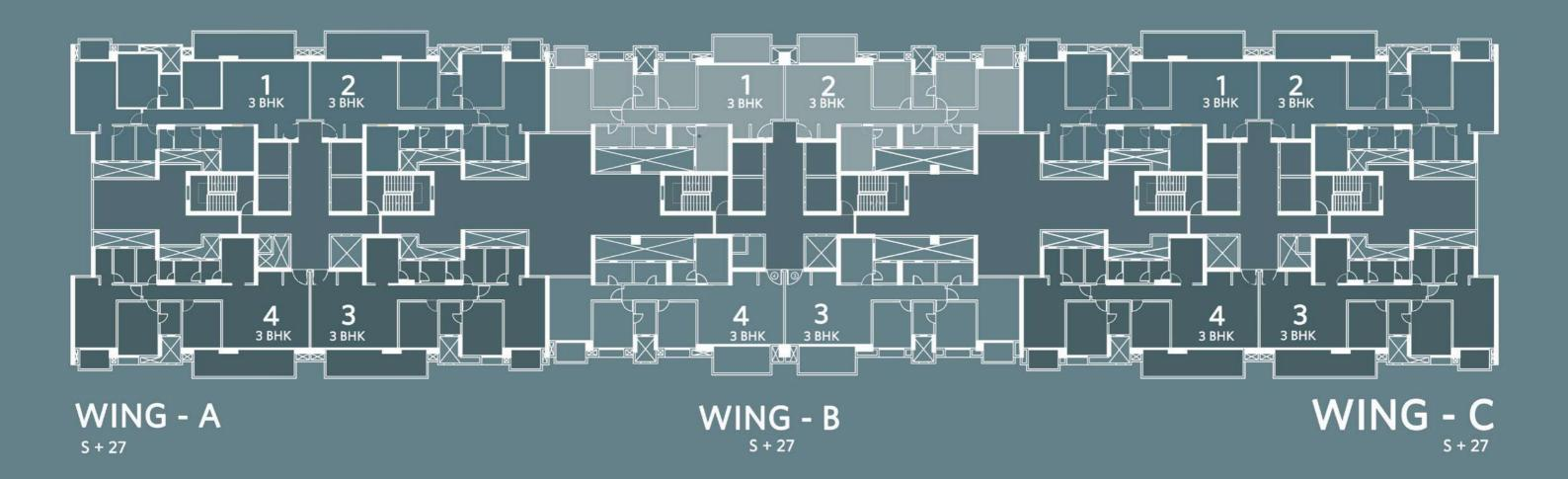
Hill Crest

Hill Crest has the advantage of being in the proximity to parks and sports facilities. Its accessibility ensures that it is a highly sought-after tower.



Key Plan : Typical Floor Plan





WING - A							
	TYPE	FLAT NOS.	AREA(RERA) SQ.FT	AREA(RERA) SQ.MT	DECK AREA SQ.FT	DECK AREA SQ.MT	
	3 BHK	1 & 2	1435	133.31	217	20.15	
	3 ВНК	3 & 4	1448	134.52	217	20.15	

WING -	В				
TYPE	FLAT NOS.	AREA(RERA) SQ.FT	AREA(RERA) SQ.MT	DECK AREA SQ.FT	DECK AREA SQ.MT
3 BHK	1 & 2	1276	118.54	142	13.19
3 BHK	3 & 4	1289	119.75	142	13.19

W	ING -	С				
Т	YPE	FLAT NOS.	AREA(RERA) SQ.FT	AREA(RERA) SQ.MT	DECK AREA SQ.FT	DECK AREA SQ.MT
3	внк	1 & 2	1435	133.31	217	20.15
3	внк	3 & 4	1448	134.52	217	20.15

Hill Crest

Typical Floor Plan



CARPET AREA STATEMENT

TYPE	WING	FLAT NOS.	AREA(RERA) SQ.FT	AREA(RERA) SQ.MT	DECK AREA SQ.FT	DECK AREA SQ.MT
3 ВНК	A & C	1 & 2	1435	133.31	217	20.15

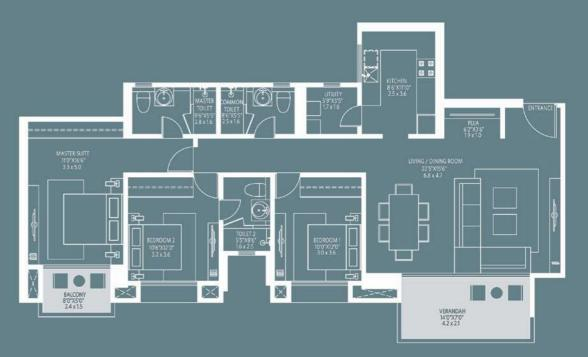


CARPET AREA STATEMENT


TYPE	WING	FLAT NOS.	AREA(RERA) SQ.FT	AREA(RERA) SQ.MT	DECK AREA SQ.FT	DECK AREA SQ.MT
3 BHK	A & C	3 & 4	1448	134.52	217	20.15



TYPE	WING	FLAT NOS.	AREA(RERA) SQ.FT	AREA(RERA) SQ.MT	DECK AREA SQ.FT	DECK AREA SQ.MT
3 BHK	В	1 & 2	1276	118.54	142	13.19



TYPE	WING	FLAT NOS.	AREA(RERA) SQ.FT	AREA(RERA) SQ.MT	DECK AREA SQ.FT	DECK AREA SQ.MT
3 BHK	В	3 & 4	1289	119.75	142	13.19





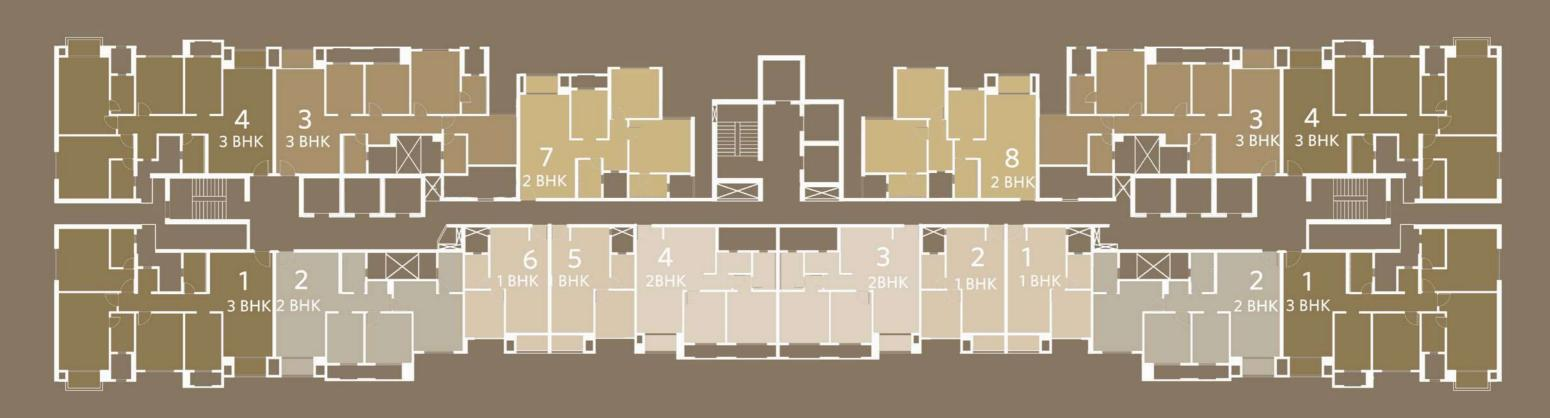
Queensgate is a well-planned modern offering by the House of Hiranandani, with a wide range of 1, 2 & 3 BHK apartment options. It is in the center of the well-planned community.

With easy accessibility and scenic views, Queensgate is a perfect offering for nuclear and large families alike.



Key Plan : Typical Floor Plan





WING - C

WING - B

WING - A

S + 27

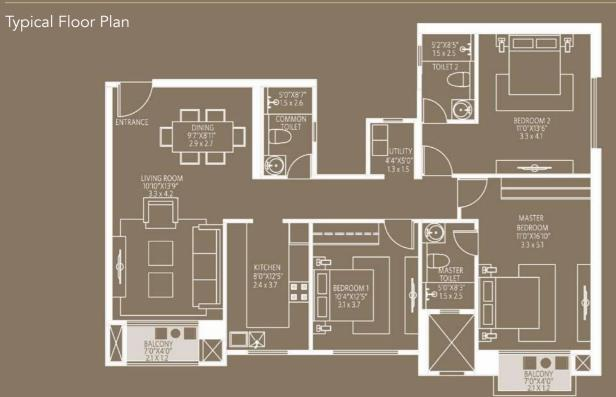
CADDET	A D E A	CTATE	4517
CARPET	$\Lambda D = \Lambda$		M = N + 1

TYPE	FLAT NOS.	AREA(RERA) SQ.FT	AREA(RERA) SQ.MT	DECK AREA SQ.FT	DECK AREA SQ.MT
3 ВНК	1 & 4	1169	109	48	4.46
2 BHK	2	848	79	24	2.23
3 BHK	3	1038	96	24	2.23

CARPET AREA STATEMENT

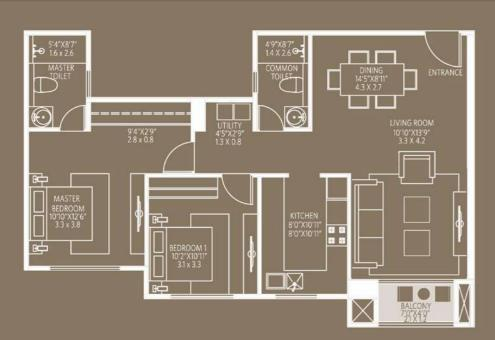
TYPE	FLAT NOS.	AREA(RERA) SQ.FT	AREA(RERA) SQ.MT	DECK AREA SQ.FT	DECK AREA SQ.MT
1 BHK	1, 2, 5 & 6	402	37	24	2.23
2 BHK	3 & 4	678	63	24	2.23
2 BHK	7 & 8	813	76	24	2.23

TYPE	FLAT NOS.	AREA(RERA) SQ.FT	AREA(RERA) SQ.MT	DECK AREA SQ.FT	DECK AREA SQ.MT
3 BHK	1 & 4	1169	109	48	4.46
2 BHK	2	848	79	24	2.23
3 BHK	3	1038	96	24	2.23



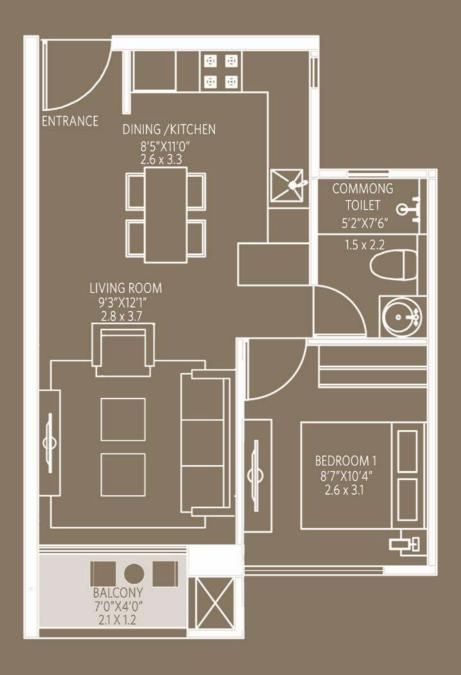
CARPET AREA STATEMENT

TYPE	WING	FLAT NOS.	AREA(RERA) SQ.FT	AREA(RERA) SQ.MT	DECK AREA SQ.FT	DECK AREA SQ.MT
3 ВНК	A & C	1	1169	109	48	4.46



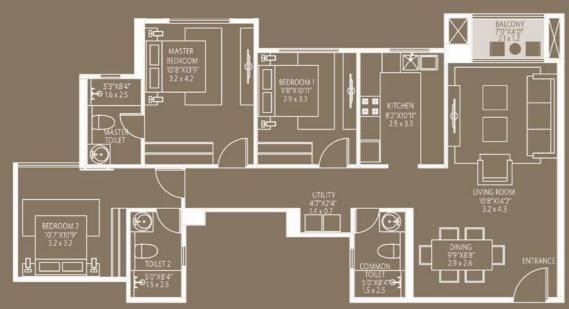
CARPET AREA STATEMENT

TYPE	WING	FLAT NOS.	AREA(RERA) SQ.FT	AREA(RERA) SQ.MT	DECK AREA SQ.FT	DECK AREA SQ.MT
2 BHK	A & C	2	848	79	24	2.23



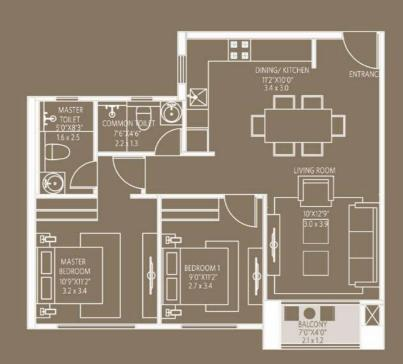
TYPE	WING	FLAT NOS.	AREA(RERA) SQ.FT	AREA(RERA) SQ.MT	DECK AREA SQ.FT	DECK AREA SQ.MT
1 BHK	В	1, 2, 5 & 6	402	37	24	2.23

Typical Floor Plan



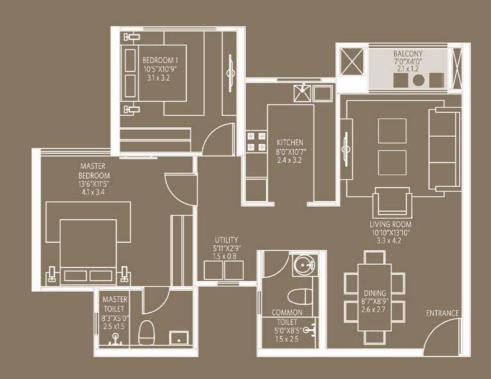
CARPET AREA STATEMENT

TYPE	WING	FLAT NOS.	AREA(RERA) SQ.FT	AREA(RERA) SQ.MT	DECK AREA SQ.FT	DECK AREA SQ.MT
3 BHK	A & C	3	1038	96	24	2.23



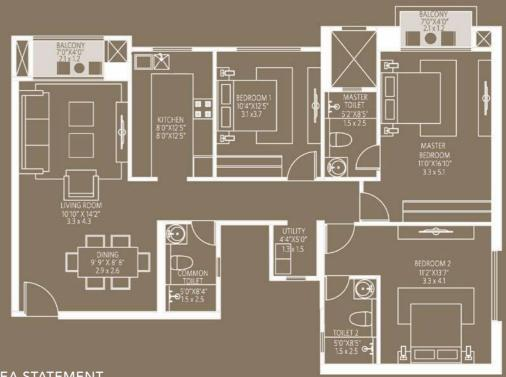
CARPET AREA STATEMENT

TYPE	WING	FLAT NOS.	AREA(RERA) SQ.FT	AREA(RERA) SQ.MT	DECK AREA SQ.FT	DECK AREA SQ.MT
2 BHK	В	3 & 4	678	63	24	2.23



CARPET AREA STATEMENT

TYPE	WING	FLAT NOS.	AREA(RERA) SQ.FT	AREA(RERA) SQ.MT	DECK AREA SQ.FT	DECK AREA SQ.MT
2 BHK	В	7 & 8	813	76	24	2.23



TYPE	WING	FLAT NOS.	AREA(RERA) SQ.FT	AREA(RERA) SQ.MT	DECK AREA SQ.FT	DECK AREA SQ.MT
3 ВНК	A & C	4	1169	109	48	4.46



Evita, the fifth tower in the integrated community of House of Hiranandani is truly a class apart. The lavishly designed 2, 2.5 & 3 BHK residences come with premium specifications and offer breathtaking views of the city and internal courtyard.

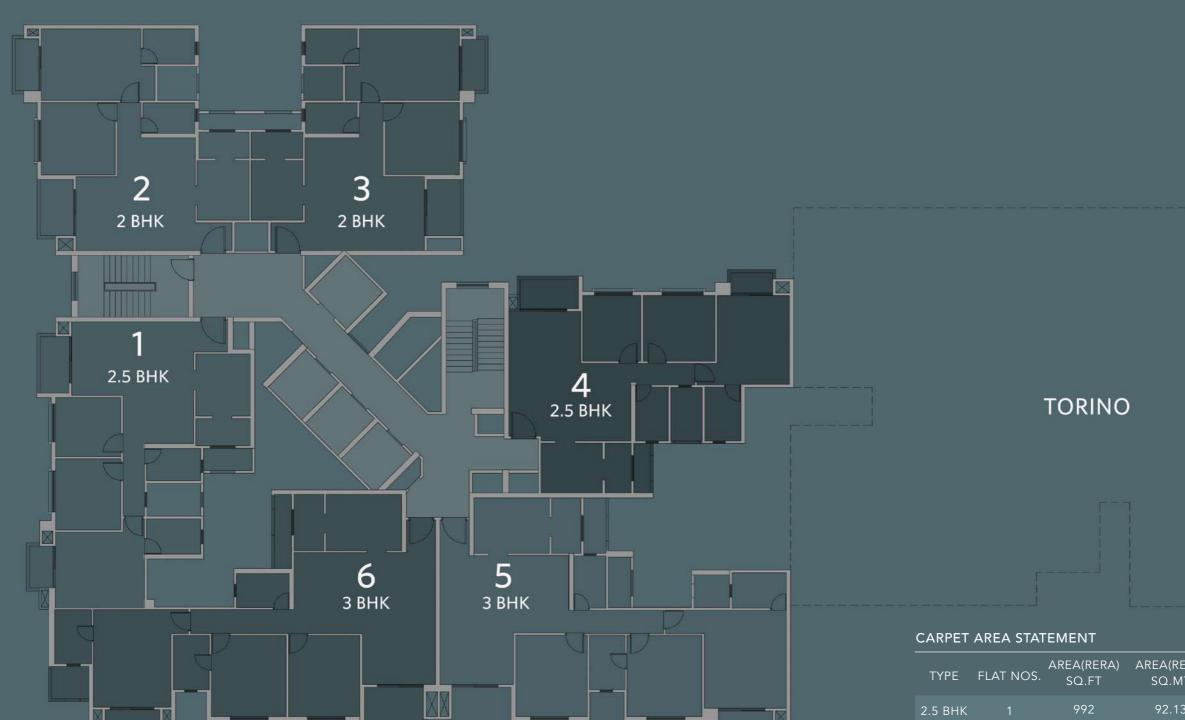
The prime location of Evita ensures seamless connectivity to the major business districts of the city and the scenic Hulimavu Lake.





Key Plan : Typical Floor Plan





EVITA (S + 18)

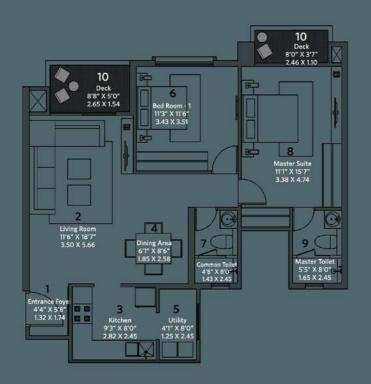
TYPE	FLAT NOS.	AREA(RERA) SQ.FT	AREA(RERA) SQ.MT	DECK AREA SQ.FT	DECK AREA SQ.MT
2.5 BHK		992	92.13	62	5.76
2 BHK	2	871	80.95	73	6.78
2 BHK	3	872	81.03	73	6.78
2.5 BHK	4	963	89.47	64	5.93
3 BHK	5	1245	115.62	90	8.33
3 BHK	6	1265	117.52	91	8.44

Typical Floor Plan



CARPET AREA STATEMENT

TYPE FLAT	ΓNOS. AF	REA(RERA) A SQ.FT	REA(RERA) [SQ.MT	DECK AREA SQ.FT	DECK AREA SQ.MT
2.5 BHK	01	992.00	92.13	62.00	5.76



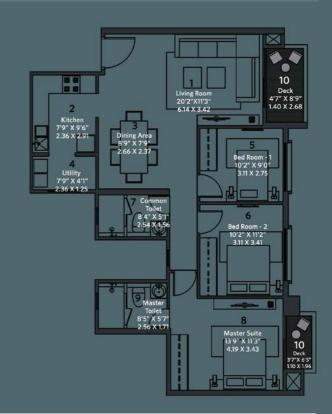
CARPET AREA STATEMENT

TYPE	FLAT NOS.	AREA(RERA) SQ.FT	AREA(RERA) SQ.MT	DECK AREA SQ.FT	DECK AREA SQ.MT
2 BHK	02	871.00	80.95	73.00	6.78



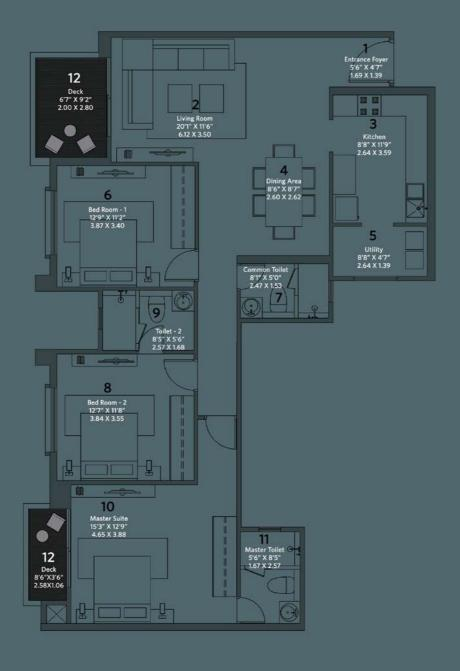
CARPET AREA STATEMENT

TYPE	FLAT NOS.	AREA(RERA) SQ.FT	AREA(RERA) SQ.MT	DECK AREA SQ.FT	DECK AREA SQ.MT
2 BHK	03	872.00	81.03	73.00	6.78



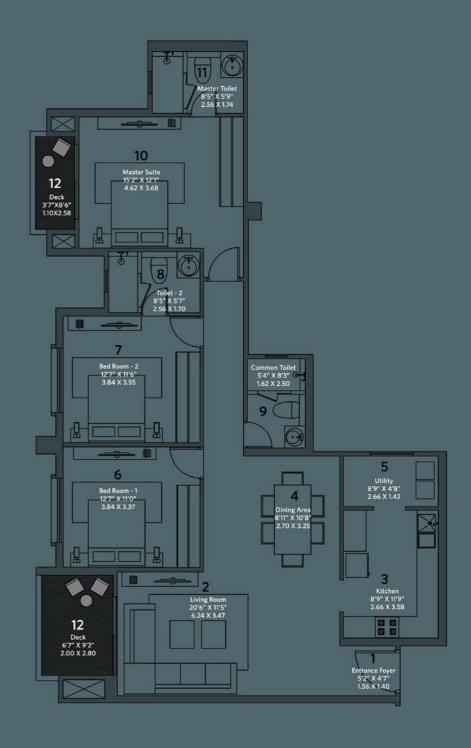
TYPE FL	.AT NOS.	AREA(RERA) SQ.FT	AREA(RERA) SQ.MT	DECK AREA SQ.FT	DECK AREA SQ.MT
2.5 BHK	04	963.00	89.47	64.00	5.93

Typical Floor Plan



CARPET AREA STATEMENT

TYPE	FLAT NOS.	AREA(RERA) SQ.FT	AREA(RERA) SQ.MT	DECK AREA SQ.FT	DECK AREA SQ.MT
3 BHK	05	1245	115.62	90.00	8.33



TYPE	FLAT NOS.	AREA(RERA) SQ.FT	AREA(RERA) SQ.MT	DECK AREA SQ.FT	DECK AREA SQ.MT
3 ВНК	06	1265	117.52	91.00	8.44



Torino

Torino - a perfect address for a well-balanced life!

Smartly designed 1 BHK apartments of Torino play the perfect host to give you an enticing living experience. Fashionably styled and finished with an eye for detail, homes at Torino inspire celebrations.

It is an address that lets you strike the perfect balance between work, life and play.





Torino

Key Plan : Typical Floor Plan



CARPET AREA STATEMENT

TYPE	UNIT	AREA(RERA) SQ.FT	AREA(RERA) SQ.MT	DECK AREA SQ.FT	DECK AREA SQ.MT
1 BHK	1 to 8	395	36.70	24	2.23

Torino

Typical Floor Plan



Relax & Rejuvenate!

House of Hiranandani has put together an enviable list of amenities and recreational facilities for you. The list includes a park, a playground and open spaces that enhance the overall well-being of the community's residents, making these amenities a cornerstone for improved quality of life.





Gym



Aerobics Room



Swimming Pool, Jacuzzi & Kids Pool



Badminton Courts



Tennis Courts



Squash Court



Billiards



Table Tennis



Basketball Court



Cricket Practice Pitch



Games Room





Experience Sheer Convenience

House of Hiranandani, Bannerghatta comprises all the conveniences and essential stores. These distinctive amenities allow the residents to continue pursuing their hobbies and meet their daily needs with ease.

Proposed amenities & convenience stores:



Restaurant



Spa & Salon



Supermarket



Cafe



Laundry



Queensgate, Bannerghatta: PRM/KA/RERA/1251/310/PR/171016/000971 Evita, Bannerghatta: PRM/KA/RERA/1251/310/PR/190222/002441 Torino, Bannerghatta: PRM/KA/RERA/1251/310/PR/190305/002472



Bangalore office: House of Hiranandani, 757/B, 100 Feet Road, HAL 2nd Stage, Indiranagar - 560038 Site Address: Begur Village, Next to Hulimavu Lake, Akshay Nagar, Begur Hobli, Bangalore South Taluk, Bangalore 560068 The project is developed by Suadela Constructions Pvt. Ltd.

Disclaimer: The layout details, proposed amenities and facilities mentioned/shown are indicative/project prospective. All intending purchasers are required by law to inspect all plans, approvals, floor area, project details and apprise themselves of all other relevant information and notices in this brochure or any other document. Nothing in this brochure is intended to substitute to the intending purchaser the actual plans and approvals obtained from time to time by the Developer/ Promoter. All are hereby advised to periodically visit the relevant RERA website before taking any decision. The RERA details of Queensgate, Evita and Torino are available on the website https://rera.karnataka.gov.in/ under registered projects. The projects HIII Crest, Lake Verandahs & Club Meadows have already received Occupation Certificate.

- 1. All internal dimensions for carpet area are from unfinished wall surfaces
 2. Minor variations up to (+/-) 3% in actual carpet area may occur on account of site conditions/ columns/ finishes.
 3. In toilets the carpet area is inclusive of ledge wall (if any)
 4. conversion 1 Sq.Mt = 10.764 Sq.ft.
 5. Size of the balcony mentioned is excluding the outer ledge.